

SpiderMetrix.com -

was established in 2000
is an actively managed community
is exclusively used for Market Research
adheres to International MR standards



Our Members -

are sourced online via an affiliate network of over 50 specialty websites are sourced off line via print media and event sponsoring are double opt in are actively encouraged to complete a comprehensive profile

Our "Spider Team" -

will respond to RFQs within 6 business hours can set up and launch a project in less than an hour provides 24/7 coverage for LIVE projects



Our "Spider Team" is...
quicker than possible tm



Current PANELBOOK





7

16

3

ASIA and Paci	fic	%	(%			%					
Country	Total	Actv	Male	Female	18-24	25-34	35-44	45-54	55+	B2C	B2B	Target
Australia	74,000	12	49	51	5	21	28	16	29	✓	✓	✓
China	90,000	6	53	47	10	45	39	5	1	✓	✓	
Hong Kong	8,000	3	47	53	1	9	43	30	18	✓		
India	108,000	16	75	25	0	23	48	19	10	✓	✓	✓
Indonesia	28,000	30	55	45	5	33	38	15	9	✓	✓	
Japan	15,000	9	69	31	1	23	39	27	11	✓		
Korea	9,000	12	61	39	6	27	35	22	9	✓		
Malaysia	38,000	28	52	48	39	37	15	6	3	✓	✓	✓
New Zealand	6,000	8	40	60	21	24	22	16	16	✓		

62

52

40

EUROPE, Main Five

25,000

7,000

11,000

34

48

Philippines

Singapore

Thailand

•												
Country	Total	Actv	Male	Female	18-24	25-34	35-44	45-54	55+	B2C	B2B	Target
France	18,000	40	55	45	5	21	28	23	23	✓	✓	✓
Grermany	30,000	34	57	43	17	30	26	17	11	✓	✓	✓
Italy	28,000	31	46	54	4	25	35	24	13	✓	✓	✓
Spain	25,000	28	53	47	5	23	31	23	18	✓	✓	✓
UK	76,000	41	47	53	21	30	23	15	11	✓	✓	✓

36

18

34

33

19

22

EUROPE, Others

Country	Total	Actv	Male	Female	18-24	25-34	35-44	45-54	55+	B2C	B2B	Target
Bulgaria	8,000	8	39	61	24	35	24	13	5	✓	✓	
Czech Republic	16,000	7	31	69	25	37	22	11	5	✓	✓	
Greece	22,000	19	48	52	13	43	29	11	3	✓	✓	✓
Poland	8,000	8	50	50	11	46	25	10	8	✓		
Russia	34,000	1	53	47	30	43	16	7	3	✓	✓	✓
Turkey	23,000	4	63	37	20	46	25	7	2	✓	✓	✓
Ukraine	9,000	2	57	43	36	42	14	6	2	✓		

AFRICA and Middle East

Country	Total	Actv	Male	Female	18-24	25-34	35-44	45-54	55+	B2C	B2B	Target
Nigeria	5,000	5	88	12	38	44	13	3	1	✓		
South Africa	20,000	11	45	55	19	38	23	12	7	✓	✓	✓
UAE	8,000	14	55	45	4	31	43	16	6	✓	✓	

AMERICAS, North and South

Country	Total	Actv	Male	Female	18-24	25-34	35-44	45-54	55+	B2C	B2B	Target
Argentina	6,000	11	54	46	3	32	34	18	12	✓		
Brazil	99,000	12	58	42	23	38	23	10	6	✓	✓	✓
Canada	17,000	11	48	52	19	36	22	14	9	✓	✓	✓
Mexico	25,000	14	60	40	10	37	27	16	10	✓	✓	
USA	167,000	33	47	53	21	30	23	15	11	✓	✓	✓

Actv - Percentage of member active in the last 3 months o - Gender and Age as a percentage of total population



ASIA and Pacific



Australia	74,000
China	90,000
Hong Kong	8,000
India	108,000
Indonesia	28,000
Japan	15,000
Korea	9,000
Malaysia	38,000
New Zealand	6,000
Philippines	25,000
Singapore	7,000
Thailand	11,000









Australia

N = 74,000 approx

	upto 24	25 to 34	35 to 44	45 to 54	55 over	Total
Males	3.9	11.8	12.0	7.6	13.8	49.1
Females	1.5	9.0	16.2	8.6	15.6	50.9
Total	5.4	20.8	28.1	16.2	29.4	100.0

Lives in		% of Total
0	Sydney	25.0
О	Melbourne	24.1
0	Brisbane	12.3
О	Adelaide	8.0
0	Perth	7.0
О	None of the above	23.7

Level of co	Level of completed Education							
0	Basic High School or below	26.1						
0	After High School, some training or Trade	32.7						
0	Completed University to a Degree / Diploma	32.0						
0	Post University, eg. Masters / Doctor	9.1						

Currently E	mployed Full Time as	% of Total
0	Owner / Self Employed	13.1
0	Chief/Director/President level	1.9
0	Senior Manager	5.9
0	Middle Manager	10.8
0	Team Leader / Supervisor	13.7
0	Staff Member	52.3
0	Trainee	2.3

Total House	% of Total	
О	Less than A\$30,000 per year	21.0
О	Between A\$30,000 and A\$60,000 per year	32.5
О	Between A\$60,000 and A\$120,000 per year	34.3
0	Over A\$120.000 per vear	12.2

Family Status %								
0	Never been married	31.4						
0	Married / deFacto	59.5						
0	Separated / Widowed	9.1						

Parent of a Child		
0	None	56.1
0	Under 3 years old	12.1
0	Between 3 and 11	17.0
0	Between 12 and 16	9.8
0	Over 16 years old	5.0









N = 90,000 approx

	upto 24	25 to 34	35 to 44	45 to 54	55 over	Total
Males	7.8	25.5	14.7	4.9	0.0	52.9
Females	2.0	19.6	24.5	0.0	1.0	47.1
Total	9.8	45.1	39.2	4.9	1.0	100.0

Lives in		% of Total
0	Guangdong	14.3
0	Shanghai	8.5
0	Jiangsu	8.3
0	Shandong	8.1
0	Beijing	7.6
0	None of the above	53.2

Current Occ	% of Total	
0	Company Employee	40.9
0	Student	21.5
0	Public Employee	8.8
0	Company Executive	5.2
0	Self Employee	4.9
0	Housewife/Househusband	3.1
0	Unemployed	2.9
0	Retired	1.1
0	Other	11.6

Total House	% of Total	
0	Less than 30,000 RMB per year	20.1
0	Between 30,000 and 100,000 RMB per year	34.2
0	Between 100,000 and 500,000 RMB per year	29.6
0	Over 500,000 RMB per year	16.1

Family Status		%
0	Never been married	52.9
0	Married / deFacto	45.2
0	Separated / Widowed	1.9









N = 8,000 approx

Last Updated - April 2025

Hong Kong

	25 to 34	35 to 44	45 to 54	55 over	Total	#REF!
Males	0.4	3.6	18.7	14.2	9.8	46.6
Females	0.2	5.1	24.2	15.3	8.5	53.4
Total	0.6	8.7	42.9	29.5	18.3	100.0

Level of cor	% of Total	
0	Basic High School or below	29.3
0	After High School, some training or Trade	34.3
0	Completed University to a Degree / Diploma	31.7
0	Post University, eg. Masters / Doctor	4.7

Currently Em	nployed Full Time as	% of Total
0	Owner / Self Employed	6.8
0	Chief/Director/President level	0.9
0	Senior Manager	5.3
0	Middle Manager	16.1
0	Team Leader / Supervisor	6.0
0	Staff Member	33.7
0	(does not work)	31.3

Total House	% of Total	
0	Below Average	26.6
0	Average	44.9
0	Above average	23.2
0	High Above Average	5.3

Family Status		
0	Never been married	59.1
О	Married / deFacto	34.3
0	Separated / Widowed	6.6

Par	%	
0	None	80.4
0	Under 3 years old	8.6
О	Between 3 and 11	6.3
О	Between 12 and 16	3.5
0	Over 16 years old	1.2









N = 108,000 approx

	upto 24	25 to 34	35 to 44	45 to 54	55 over	Total
Males	0.4	18.0	35.4	13.6	7.4	74.9
Females	0.1	4.7	12.5	5.5	2.3	25.1
Total	0.4	22.8	47.9	19.1	9.7	100.0

Lives in		% of Total
0	Mumbai	15.3
0	Delhi	14.6
0	Surat	1.8
0	Bangalore	11.5
0	Kolkata	5.9
О	None of the above	50.9

Level of co	Level of completed Education		
0	Basic High School or below	2.5	
0	After High School, some training or Trade	7.1	
0	Completed University to a Degree / Diploma	57.9	
0	Post University, eg. Masters / Doctor	32.4	

Currently E	mployed Full Time as	% of Total
0	Owner / Self Employed	18.6
0	Chief/Director/President level	2.5
0	Senior Manager	11.9
0	Middle Manager	16.7
0	Team Leader / Supervisor	17.5
0	Staff Member	24.7
0	Trainee	8.1

Total Household Income		% of Total
О	Less than 40,000 Rupees per year	22.2
О	Between 40,000 and 80,000 Rupees per year	24.4
О	Between 80,000 and 160,000 Rupees per year	24.9
0	Over 160,000 Rupees per year	28.5

Fan	nily Status	%
0	Never been married	53.1
0	Married / deFacto	44.9
0	Separated / Widowed	2.0

Par	ent of a Child	%
0	None	65.9
0	Under 3 years old	11.7
0	Between 3 and 11	13.3
0	Between 12 and 16	5.2
О	Over 16 years old	3.8







N = 28,000 approx

Last Updated - April 2025

Indonesia

	upto 24	25 to 34	35 to 44	45 to 54	55 over	Total
Males	2.6	15.1	22.3	8.9	5.9	54.8
Females	2.3	18.4	15.4	6.2	3.0	45.2
Total	4.9	33.4	37.7	15.1	8.9	100.0

Lives in		% of Total
0	Jakarta	34.5
О	Bandung	9.6
0	Surabaya	14.5
О	Medan	4.4
0	Bekasi	3.1
0	None of the above	33.9

Level of completed Education		% of Total
0	Basic High School or below	7.7
0	After High School, some training or Trade	16.0
0	Completed University to a Degree / Diploma	68.9
0	Post University, eg. Masters / Doctor	7.4

Currently E	Currently Employed Full Time as	
0	Owner / Self Employed	18.8
0	Chief/Director/President level	2.3
0	Senior Manager	8.4
0	Middle Manager	11.5
0	Team Leader / Supervisor	16.5
0	Staff Member	36.4
0	Trainee	5.9

Total House	ehold Income	% of Total
О	Below Average	18.7
О	Average	47.9
О	Above average	24.8
0	High Above Average	8.7

Fan	nily Status	%
0	Never been married	44.7
0	Married / deFacto	52.9
0	Separated / Widowed	2.3

Par	ent of a Child	%
0	None	51.8
0	Under 3 years old	16.8
0	Between 3 and 11	20.3
0	Between 12 and 16	6.2
О	Over 16 years old	4.8







N = 15,000 approx Last Updated - April 2025

	upto 24	25 to 34	35 to 44	45 to 54	55 over	Total
Males	0.4	15.4	26.3	18.8	8.1	68.9
Females	0.3	7.6	12.5	7.9	2.8	31.1
Total	0.7	22.9	38.8	26.7	10.8	100.0

Lives in		% of Total
0	Hokkaido	5.0
0	Tohoku	5.0
0	Chubu	41.0
0	Kanto	15.0
0	Kansai / Kinki	18.0
0	Chugoku	5.0
0	Shikoku	2.0
0	Kyushu / Okinawa	9.0

Level of co	% of Total	
0	Basic High School or below	24.9
0	After High School, some training or Trade	19.0
0	Completed University to a Degree / Diploma	48.9
0	Post University, eg. Masters / Doctor	7.2

Currently E	% of Total	
0	Owner / Self Employed	1.2
0	Chief/Director/President level	2.9
О	Senior Manager	5.8
0	Middle Manager	16.0
0	Team Leader / Supervisor	30.6
0	Staff Member	43.4

Total Hous	% of Total	
О	Below Average	21.6
О	Average	50.9
0	Above average	23.4
0	High Above Average	4.1

is	BDM
	20.7

Fan	nily Status	%
О	Never been married	38.7
О	Married / deFacto	52.6
О	Separated / Widowed	8.8



South Korea

27.4

5.8



100.0

Main Panel Demographics

22.3



Total

N = 8,000 approx

Last Updated - April 2025

9.4

	upto 24	25 to 34	35 to 44	45 to 54	55 over	Total
Males	4.6	12.3	22.3	15.7	5.8	60.8
Females	1.2	15.0	12.8	6.5	3.6	39.2

35.1

Level of co	% of Total	
О	Basic High School or below	7.4
О	After High School, some training or Trade	16.8
О	Completed University to a Degree / Diploma	54.3
0	Post University, eg. Masters / Doctor	21.5

Currently E	Currently Employed Full Time as			
0	Owner / Self Employed	3.8		
0	Chief/Director/President level	5.7		
0	Senior Manager	3.1		
0	Middle Manager	20.4		
0	Team Leader / Supervisor	7.1		
0	Staff Member	44.7		
0	(does not work)	15.2		

Total Household Income		% of Total
0	Below Average	19.0
0	Average	42.9
0	Above average	14.3
0	High Above Average	23.8

Fan	nily Status	%
0	Never been married	45.6
0	Married / deFacto	51.5
0	Separated / Widowed	3.0

Par	ent of a Child	%
0	None	62.3
0	Under 3 years old	13.0
0	Between 3 and 11	16.9
0	Between 12 and 16	6.5
0	Over 16 years old	1.3







Malaysia

N = 38,000 approx

	upto 24	25 to 34	35 to 44	45 to 54	55 over	Total
Males	21.5	18.3	7.5	2.9	2.1	52.3
Females	17.2	19.0	7.5	3.0	1.0	47.7
Total	38.7	37.2	15.0	5.9	3.1	100.0

Lives in		% of Total
0	Kuala Lumpur	40.7
0	Johor Bahru	8.5
0	Subang Jaya	7.5
0	Klang	3.2
0	Ampang	2.2
О	None of the above	37.8

Level of con	% of Total	
0	Basic High School or below	12.7
0	After High School, some training or Trade	19.1
0	Completed University to a Degree / Diploma	64.0
0	Post University, eg. Masters / Doctor	4.2

Currently E	% of Total	
О	Owner / Self Employed	11.9
О	Chief/Director/President level	1.1
О	Senior Manager	4.1
О	Middle Manager	14.6
О	Team Leader / Supervisor	19.0
О	Staff Member	44.4
0	Trainee	4.9

Total House	% of Total	
0	Less than 15,000 Ringgits per year	40.0
0	Between 15,000 and 30,000 Ringgits per year	24.6
0	Between 30,000 and 60,000 Ringgits per year	21.1
0	Over 60,000 Ringgits per year	14.3

Fan	nily Status	%
0	Never been married	59.9
О	Married / deFacto	37.5
0	Separated / Widowed	2.6

Parent of a Child				
0	None	69.0		
0	Under 3 years old	12.1		
0	Between 3 and 11	10.9		
0	Between 12 and 16	4.2		
0	Over 16 years old	3.7		







New Zealand

N = 6,000 approx

	upto 24	25 to 34	35 to 44	45 to 54	55 over	Total
Males	10.1	7.7	8.9	5.3	7.6	39.6
Females	11.4	16.3	13.2	10.8	8.8	60.4
Total	21.4	24.0	22.0	16.1	16.4	100.0

Lives in		% of Total
0	Auckland	35.7
0	Wellington	16.8
0	Christchurch	7.8
0	Hamilton	6.1
0	Napier-Hastings	3.7
О	None of the above	29.9

Level of cor	% of Total	
0	Basic High School or below	21.5
О	After High School, some training or Trade	39.8
0	Completed University to a Degree / Diploma	28.5
0	Post University, eg. Masters / Doctor	10.2

Currently E	% of Total	
О	Owner / Self Employed	16.7
0	Chief/Director/President level	1.5
О	Senior Manager	3.0
0	Middle Manager	5.3
О	Team Leader / Supervisor	12.1
0	Staff Member	58.3
0	Trainee	3.0

Total Housel	hold Income	% of Total
0	Less than NZ\$30,000 per year	26.1
0	Between NZ\$30,000 and NZ\$60,000 per year	34.5
0	Between NZ\$60,000 and NZ\$120,000 per year	31.0
0	Over NZ\$120,000 per year	8.4

Family Status 9		
0	Never been married	35.8
О	Married / deFacto	53.2
0	Separated / Widowed	10.9

Par	ent of a Child	%
0	None	58.7
0	Under 3 years old	9.1
0	Between 3 and 11	16.9
0	Between 12 and 16	8.3
0	Over 16 years old	7.0









N = 25,000 approx

	upto 24	25 to 34	35 to 44	45 to 54
Males	14 3	14 1	5.3	2.4

	upto 24	25 to 34	35 to 44	45 to 54	55 over	Total
Males	14.3	14.1	5.3	2.4	1.4	37.6
Females	19.5	27.9	10.0	3.8	1.3	62.4
Total	33.8	42.0	15.3	6.2	2.7	100.0

Lives in		% of Total
0	Manila	50.1
0	Baguio	4.9
0	Cebu City	9.5
0	Davao City	6.4
0	Calamba	3.4
0	None of the above	25.7

Level of co	% of Total	
0	Basic High School or below	2.3
0	After High School, some training or Trade	13.9
0	Completed University to a Degree / Diploma	78.7
0	Post University, eg. Masters / Doctor	5.2

Currently E	% of Total	
0	Owner / Self Employed	12.6
0	Chief/Director/President level	0.8
0	Senior Manager	3.1
0	Middle Manager	5.9
0	Team Leader / Supervisor	18.0
0	Staff Member	54.9
0	Trainee	4.7

Total House	% of Total	
0	Less than 60,000 Pesos per year	33.3
0	Between 60,000 and 120,000 Pesos per year	22.5
0	Between 120,000 and 240,000 Pesos per year	23.0
О	Over 240,000 Pesos per year	21.2

F	an	nily Status	%
	0	Never been married	60.8
	0	Married / deFacto	35.9
	o	Separated / Widowed	3.3

Par	Parent of a Child		
0	None	59.6	
0	Under 3 years old	16.1	
0	Between 3 and 11	16.1	
0	Between 12 and 16	5.0	
0	Over 16 years old	3.1	



36.5



100.0



7.5



Total

N = 7,000 approx

Last Updated - April 2025

3.3

Singapore				Last Updated - Apr	il 2025	
	upto 24	25 to 34	35 to 44	45 to 54	55 over	Total
Males	18.5	16.1	8.0	3.6	1.6	47.8
Females	18.0	18.1	10.7	3.8	1.6	52.2

18.6

34.2

Level of con	% of Total	
0	Basic High School or below	13.1
0	After High School, some training or Trade	25.8
0	Completed University to a Degree / Diploma	52.9
0	Post University, eg. Masters / Doctor	8.2

Currently E	Currently Employed Full Time as		
О	Owner / Self Employed	6.6	
О	Chief/Director/President level	2.0	
О	Senior Manager	7.1	
О	Middle Manager	14.6	
О	Team Leader / Supervisor	23.2	
О	Staff Member	42.9	
0	Trainee	3.5	

Total House	% of Total	
0	Less than S\$30,000 per year	34.4
0	Between S\$30,000 and S\$60,000 per year	34.7
0	Between S\$60,000 and S\$120,000 per year	23.5
0	Over S\$120,000 per year	7.4

Fan	nily Status	%
0	Never been married	59.9
0	Married / deFacto	37.5
0	Separated / Widowed	2.5

Par	Parent of a Child		
0	None	76.5	
0	Under 3 years old	10.3	
0	Between 3 and 11	15.1	
0	Between 12 and 16	5.6	
0	Over 16 years old	2.5	







N = 11,000 approx

	upto 24	25 to 34	35 to 44	45 to 54	55 over	Total
Males	8.1	14.6	13.0	13.8	12.2	61.8
Females	9.8	17.9	8.9	2.4	0.8	39.8
Total	17.9	32.5	22.0	16.3	13.0	100.0

Lives in		% of Total
0	Bangkok	46.9
0	Samut Prakan	6.1
0	Nonthanburi	2.0
0	Udon Thani	8.2
0	Nakhon Ratchasima	8.2
0	Other	28.6

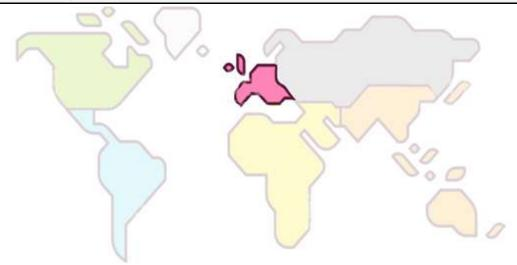
Level of com	% of Total	
О	Basic High School or below	9.1
О	After High School, some training or Trade	12.1
0	Completed University to a Degree / Diploma	63.6
0	Post University, eg. Masters / Doctor	15.2

Fan	nily Status	%
0	Never been married	47.4
0	Married / deFacto	39.5
О	Separated / Widowed	13.2

Parent of a Child		
0	None	53.2
0	Under 3 years old	6.4
0	Between 3 and 11	23.4
0	Between 12 and 16	8.5
0	Over 16 years old	8.5



EUROPE, Main Five



France 18,000
Grermany 30,000
Italy 28,000
Spain 25,000
UK 76,000











France

N = 18,000 approx

	upto 24	25 to 34	35 to 44	45 to 54	55 over	Total
Males	3.3	13.0	15.3	11.4	12.4	55.5
Females	1.8	7.7	12.8	11.5	10.6	44.5
Total	5.1	20.8	28.2	22.9	23.0	100.0

Lives in		% of Total
0	Paris	26.8
0	Marseille	11.1
0	Lyon	14.2
0	Toulouse	6.5
0	Bordeaux	7.3
О	None of the above	34.1

Level of completed Education		% of Total
О	Basic High School or below	24.6
О	After High School, some training or Trade	30.5
О	Completed University to a Degree / Diploma	36.6
О	Post University, eg. Masters / Doctor	8.3

Currently E	Currently Employed Full Time as		
О	Employed Full-time	46.3	
0	Employed Part-time (Less than 32 hours)	8.4	
О	Retired/Unable to Work/Disabled	7.8	
О	Student/At School	9.9	
0	Not Working/Looking for Work	16.7	
0	Housewife/Househusband	6.4	
0	Other	4.5	

Total Household Income		% of Total
0	Less than 12,000 Euros per year	19.1
0	Between 12,000 and 24,000 Euros per year	32.2
0	Between 24,000 and 48,000 Euros per year	28.9
0	Over 48,000 Euros per year	19.8

Fan	nily Status	%
0	Never been married	56.3
0	Married / deFacto	36.5
0	Separated / Widowed	7.2

Chi	ldren at home	%
0	None	52.1
0	one or two	35.2
0	three or more	12.7







N = 30,000 approx

	upto 24	25 to 34	35 to 44	45 to 54	55 over	Total
Males	13.8	15.4	13.3	9.0	5.9	57.4
Females	2.8	14.1	12.2	8.2	5.4	42.6
Total	16.6	29.5	25.5	17.1	11.3	100.0

Lives in		% of Total
0	Berlin	27.6
0	Hamburg	14.2
0	München	11.4
0	Köln	8.4
0	Frankfurt	5.6
О	Other	32.8

Level of completed Education		% of Total
0	Basic High School or below	20.8
0	After High School, some training or Trade	35.0
0	Completed University to a Degree / Diploma	34.4
0	Post University, eg. Masters / Doctor	9.8

Currently E	Employed as	% of Total
0	Employed Full-time	43.8
0	Employed Part-time (Less than 32 hours)	12.2
О	Retired/Unable to Work/Disabled	8.1
0	Student/At School	13.1
0	Not Working/Looking for Work	8.8
О	Housewife/Househusband	8.9
0	Other	5.1

Total Household Income		% of Total
0	Less than 12,000 Euros per year	8.7
0	Between 12,000 and 24,000 Euros per year	31.7
0	Between 24,000 and 48,000 Euros per year	33.6
0	0	0.0

Family Status			
0	Never been married	60.3	
0	Married / deFacto	30.3	
0	Separated / Widowed	9.4	

Children at home		%
0	None	57.0
0	one or two	34.3
0	three or more	8.7





N = 28,000 approx



	upto 24	25 to 34	35 to 44	45 to 54	55 over	Total
Males	1.8	11.4	15.1	10.5	6.7	45.6
Females	1.9	13.5	19.8	13.0	6.3	54.4
Total	3.7	24.8	34.9	23.5	13.1	100.0

Lives in		% of Total
О	Rome	17.5
О	Milan	18.2
0	(all others)	64.3

Level of co	% of Total	
О	Basic High School or below	19.9
О	After High School, some training or Trade	35.6
О	Completed University to a Degree / Diploma	35.0
О	Post University, eg. Masters / Doctor	9.6

Currently E	mployed Full Time as	% of Total
0	Owner / Self Employed	16.5
0	Chief/Director/President level	3.1
0	Senior Manager	5.5
0	Middle Manager	12.8
0	Team Leader / Supervisor	9.2
0	Staff Member	48.0
0	Trainee	4.9

Total Household Income			% of Total	
	0	Below Average		29.0
	0	Average		51.9
	0	Above average		16.8
	О	High Above Average		2.4

Family Status %				
0	Never been married	43.4		
0	Married / deFacto	50.5		
0	Separated / Widowed	6.2		

Par	Parent of a Child			
0	None	51.1		
0	Under 3 years old	10.1		
0	Between 3 and 11	21.2		
0	Between 12 and 16	10.9		
0	Over 16 years old	6.7		







N = 25,000 approx

	upto 24	25 to 34	35 to 44	45 to 54	55 over	Total
Males	2.5	13.0	15.8	12.1	9.3	52.7
Females	2.2	10.1	15.6	11.2	8.3	47.3
Total	4.7	23.1	31.4	23.3	17.5	100.0

Lives in		% of Total
0	Madrid	19.8
0	Barcelona	17.1
0	Valencia	11.2
0	Sevilla	7.3
О	(all others)	44.6

Level of cor	% of Total	
0	Basic High School or below	11.1
0	After High School, some training or Trade	40.0
0	Completed University to a Degree / Diploma	35.3
0	Post University, eg. Masters / Doctor	13.7

Currently Employed Full Time as		% of Total
О	Owner / Self Employed	23.9
0	Chief/Director/President level	4.2
О	Senior Manager	7.8
0	Middle Manager	8.5
О	Team Leader / Supervisor	14.1
0	Staff Member	36.6
0	Trainee	4.9

Total Household Income		% of Total
0	Below Average	21.6
0	Average	36.3
0	Above average	32.4
0	High Above Average	9.8

Family Status		
0	Never been married	32.2
О	Married / deFacto	58.2
0	Separated / Widowed	9.6

Par	Parent of a Child	
0	None	49.7
0	Under 3 years old	10.3
0	Between 3 and 11	23.6
0	Between 12 and 16	10.3
0	Over 16 years old	6.2







N = 76,000 approx

United Kingdom Last Updated - April 2025

	upto 24	25 to 34	35 to 44	45 to 54	55 over	Total
Males	10.6	14.1	10.6	7.4	4.7	47.5
Females	10.3	15.6	12.6	7.6	6.4	52.5
Total	21.0	29.7	23.2	15.0	11.2	100.0

Lives in		% of Total
0	London	33.5
0	Birmingham	8.9
0	Liverpool	2.1
0	Leeds	6.6
0	Manchester	7.2
0	None of the above	41.7

Level of cor	% of Total	
0	Basic High School or below	23.5
0	After High School, some training or Trade	41.5
0	Completed University to a Degree / Diploma	28.0
0	Post University, eg. Masters / Doctor	6.9

Currently Employed Full Time as		% of Total
0	Owner / Self Employed	17.2
О	Chief/Director/President level	3.5
0	Senior Manager	4.8
0	Middle Manager	9.3
0	Team Leader / Supervisor	15.9
0	Staff Member	45.8
0	Trainee	3.5

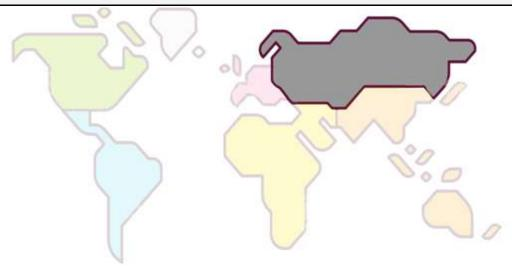
Total House	hold Income	% of Total
0	Less than 16,000 Pounds per year	24.9
О	Between 16,000 and 32,000 Pounds per year	33.2
0	Between 32,000 and 64,000 Pounds per year	30.6
0	Over 64,000 Pounds per year	11.3

Family Status		
0	Never been married	40.5
О	Married / deFacto	50.4
0	Separated / Widowed	9.1

Parent of a Child		%
О	None	56.0
0	Under 3 years old	9.6
0	Between 3 and 11	17.3
0	Between 12 and 16	12.5
0	Over 16 years old	4.6



EUROPE



Bulgaria	8,000
Czech Republic	16,000
Greece	22,000
Poland	8,000
Russia	34,000
Turkey	23,000
Ukraine	9,000











N = 8,000 approx

Last Updated - April 2025

Bulgaria

	upto 24	25 to 34	35 to 44	45 to 54	55 over	Total
Males	11.5	11.4	9.2	4.9	2.0	39.0
Females	12.5	23.4	14.6	7.8	2.6	61.0
Total	24.0	34.8	23.8	12.7	4.6	100.0

Lives in		% of Total
0	South West	33.2
0	North West	12.3
0	North Central	9.8
0	North East	13.4
0	South East	18.1
0	South Central	13.2

Level of co	% of Total	
О	Basic High School or below	7.2
0	After High School, some training or Trade	29.7
О	Completed University to a Degree / Diploma	45.7
0	Post University, eg. Masters / Doctor	17.4

Currently Em	ployed Full Time as	% of Total
О	Owner / Self Employed	9.9
О	Chief/Director/President level	1.8
О	Senior Manager	4.1
О	Middle Manager	6.2
О	Team Leader / Supervisor	16.9
0	Staff Member	55.7
0	Trainee	5.5

Par	ent of a Child	%
0	None	63.3
0	Under 3 years old	10.0
0	Between 3 and 11	19.5
0	Between 12 and 16	4.1
0	Over 16 years old	3.1







N = 16,000 approx

	Czech Republic			N =	16,000 appro Last Updated - Apr	
	upto 24	25 to 34	35 to 44	45 to 54	55 over	Total
Males	9.2	10.2	6.0	3.2	2.4	31.1
Females	15.9	26.6	15.9	7.6	2.9	68.9
Total	25.1	36.8	21.9	10.8	5.3	100.0

Lives in		% of Total
0	Prague	40.1
0	Brno	9.2
0	Ostrava	9.7
0	Plzen	5.5
0	Liberec	3.3
О	None of the above	32.3

Level of co	% of Total	
0	Basic High School or below	4.2
0	After High School, some training or Trade	21.8
0	Completed University to a Degree / Diploma	61.1
0	Post University, eg. Masters / Doctor	12.9

Currently E	Currently Employed Full Time as	
0	Owner / Self Employed	14.0
0	Chief/Director/President level	2.9
0	Senior Manager	14.7
0	Middle Manager	22.8
0	Team Leader / Supervisor	14.0
0	Staff Member	29.4
О	Trainee	2.2

is BDM... 24.1







N = 22,000 approx

Last Updated - April 2025

Greece

	upto 24	25 to 34	35 to 44	45 to 54	55 over	Total
Males	7.2	19.3	14.6	5.7	1.5	48.3
Females	6.2	23.7	14.7	5.7	1.3	51.7
Total	13.5	43.0	29.4	11.4	2.8	100.0

Lives in		% of Total
0	Athens	50.8
0	Salonica	21.2
0	Patra	2.9
0	Irakleio	3.8
0	Larisa	3.8
0	None of the above	17.5

Level of cor	% of Total	
0	Basic High School or below	7.2
0	After High School, some training or Trade	29.7
0	Completed University to a Degree / Diploma	45.7
0	Post University, eg. Masters / Doctor	17.4

Currently E	Currently Employed Full Time as		
0	Owner / Self Employed	18.2	
0	Chief/Director/President level	3.5	
0	Senior Manager	5.5	
0	Middle Manager	8.2	
0	Team Leader / Supervisor	16.4	
0	Staff Member	44.2	
0	Trainee	4.0	

Total House	% of Total	
0	Less than 12,000 Euros per year	34.9
0	Between 12,000 and 24,000 Euros per year	43.3
0	Between 24,000 and 48,000 Euros per year	19.5
0	Over 48,000 Euros per year	2.2

Family Status		%
0	Never been married	48.8
О	Married / deFacto	45.5
0	Separated / Widowed	5.7

Par	ent of a Child	%
0	None	59.2
0	Under 3 years old	12.0
0	Between 3 and 11	18.8
0	Between 12 and 16	5.6
0	Over 16 years old	4.4







N = 8,000 approx

	upto 24	25 to 34	35 to 44	45 to 54	55 over	Total
Males	5.1	22.1	12.0	5.8	4.6	49.6
Females	5.8	24.0	12.9	4.7	3.0	50.4
Total	11.0	46.2	24.9	10.4	7.6	100.0

Level of con	% of Total	
0	Basic High School or below	13.5
0	After High School, some training or Trade	34.6
0	Completed University to a Degree / Diploma	30.9
0	Post University, eg. Masters / Doctor	21.1

Currently E	Currently Employed Full Time as		
О	Owner / Self Employed	10.9	
0	Chief/Director/President level	7.7	
О	Senior Manager	6.9	
О	Middle Manager	6.8	
О	Team Leader / Supervisor	4.7	
О	Staff Member	35.6	
О	(does not work)	27.3	

Total Household Income		% of Total
0	Below Average	25.3
0	Average	63.6
0	Above average	4.3
0	High Above Average	6.8

Fan	nily Status	%
0	Never been married	47.5
0	Married / deFacto	46.5
0	Separated / Widowed	6.0

Par	ent of a Child	%
0	None	57.0
0	Under 3 years old	15.9
0	Between 3 and 11	17.2
0	Between 12 and 16	6.5
0	Over 16 years old	3.4







N = 34,000 approx

Last Updated - April 2025

	upto 24	25 to 34	35 to 44	45 to 54	55 over	Total
Males	15.5	21.0	9.7	4.7	2.0	52.8
Females	14.9	21.9	6.7	2.8	1.0	47.2
Total	30.4	42 9	16 3	7.4	3.0	100.0

Lives in		% of Total
0	Moscow	27.8
0	St Petersburg	9.1
0	Novosibirsk	4.7
0	Nizhny	4.0
0	Yekaterinburg	7.3
0	None of the above	47.1

Russian Federation

Level of co	% of Total	
О	Basic High School or below	4.5
О	After High School, some training or Trade	19.4
О	Completed University to a Degree / Diploma	67.3
О	Post University, eg. Masters / Doctor	8.8

Currently E	% of Total	
0	Owner / Self Employed	7.6
0	Chief/Director/President level	3.8
0	Senior Manager	10.8
0	Middle Manager	24.9
0	Team Leader / Supervisor	16.9
0	Staff Member	33.5
0	Trainee	2.5

Total Hous	% of Total		
0	Less than 120,000 Rubles per year	19.0	
0	Between 120,000 and 240,000 Rubles per year	21.7	
0	Between 240,000 and 480,000 Rubles per year	29.2	
О	Over 480,000 Rubles per year	30.2	

Family Status		
0	Never been married	30.5
0	Married / deFacto	63.1
0	Separated / Widowed	6.3

Pai	rent of a Child	%
0	None	44.7
0	Under 3 years old	21.9
0	Between 3 and 11	17.8
0	Between 12 and 16	9.1
0	Over 16 years old	6.6







Turkey

N = 23,000 approx Last Updated - April 2025

	upto 24	25 to 34	35 to 44	45 to 54	55 over	Total
Males	14.7	29.4	13.4	4.1	1.2	62.7
Females	5.5	16.8	11.5	2.9	0.6	37.3
Total	20.2	46.2	24.8	7.0	1.8	100.0

Lives in		% of Total
0	Istanbul	44.8
О	Ankara	11.5
О	Izmir	14.2
О	Bursa	4.6
О	Adana	4.7
О	None of the above	20.1

Level of co	% of Total	
0	Basic High School or below	12.6
0	After High School, some training or Trade	17.0
0	Completed University to a Degree / Diploma	59.8
0	Post University, eg. Masters / Doctor	10.6

Currently Er	Currently Employed Full Time as		
0	Owner / Self Employed	13.8	
0	Chief/Director/President level	8.9	
0	Senior Manager	5.2	
0	Middle Manager	15.5	
0	Team Leader / Supervisor	19.1	
0	Staff Member	34.2	
0	Trainee	3.4	

Total House	% of Total	
0	Less than 12,000 TRY per year	14.7
0	Between 12,000 and 24,000 TRY per year	28.4
0	Between 24,000 and 48,000 TRY per year	37.2
0	Over 48,000 TRY per year	19.8

Family Status		%
0	Never been married	40.4
О	Married / deFacto	54.1
0	Separated / Widowed	5.5

Par	Parent of a Child		
0	None	52.9	
0	Under 3 years old	16.7	
0	Between 3 and 11	17.7	
0	Between 12 and 16	8.5	
О	Over 16 years old	4.2	









Ukraine

N = 9,000 approx Last Updated - April 2025

	upto 24	25 to 34	35 to 44	45 to 54	55 over	Total
Males	20.3	20.9	9.6	4.2	1.5	56.6
Females	15.8	20.8	4.5	1.9	0.4	43.4
Total	36.1	41.7	14.2	6.1	1.9	100.0

Lives in		% of Total
0	Kiev	25.8
0	Kharkiv	8.3
0	Dnipropetrovsk	10.1
0	Odessa	5.2
0	Donetsk	8.5
О	None of the above	42.0

Level of co	% of Total	
О	Basic High School or below	4.2
О	After High School, some training or Trade	16.8
0	Completed University to a Degree / Diploma	66.1
0	Post University, eg. Masters / Doctor	12.9

Currently E	Currently Employed Full Time as	
0	Owner / Self Employed	15.2
0	Chief/Director/President level	3.8
0	Senior Manager	13.7
0	Middle Manager	22.8
0	Team Leader / Supervisor	12.7
0	Staff Member	26.4
0	Trainee	5.3

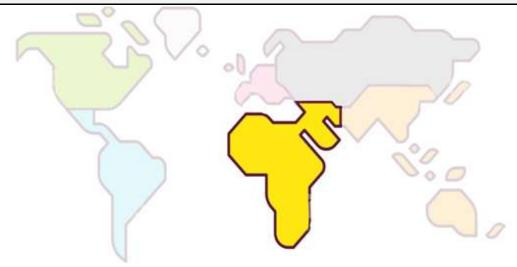
Total Household Income		% of Total
0	Less than 6,000 Euros per year	36.5
0	Between 6,000 and 12,000 Euros per year	34.8
0	Between 12,000 and 24,000 Euros per year	21.7
0	Over 24,000 Euros per year	7.0

Fan	nily Status	%
0	Never been married	36.0
О	Married / deFacto	56.8
0	Separated / Widowed	7.1

Par	ent of a Child	%
0	None	51.9
0	Under 3 years old	17.5
0	Between 3 and 11	17.6
0	Between 12 and 16	7.9
0	Over 16 years old	5.1



AFRICA and Middle East



Nigeria 5,000 South Africa 20,000 UAE 8,000









N = 5,000 approx

Last Updated - April 2025

Nigeria

	upto 24	25 to 34	35 to 44	45 to 54	55 over	Total
Males	34.4	39.0	11.3	2.9	8.0	88.4
Females	4.0	5.0	2.1	0.4	0.1	11.6
Total	38.4	44.0	13.4	3.2	1.0	100.0

Lives in		% of Total
0	Lagos	41.8
0	Kano	2.2
0	Ibadan	11.3
0	Kaduna	5.3
0	Abuja	13.2
О	None of the above	26.2

Level of co	Level of completed Education		
0	Basic High School or below	5.1	
0	After High School, some training or Trade	7.9	
0	Completed University to a Degree / Diploma	79.8	
0	Post University, eg. Masters / Doctor	7.3	

Currently E	% of Total	
0	Owner / Self Employed	22.4
0	Chief/Director/President level	2.9
0	Senior Manager	11.9
0	Middle Manager	11.0
0	Team Leader / Supervisor	16.2
0	Staff Member	29.0
0	Trainee	6.7

Total House	ehold Income	% of Total
О	Less than 75,000 Niara per year	24.6
О	Between 75,000 and 150,000 Niara per year	20.8
О	Between 150,000 and 300,000 Niara per year	22.2
0	Over 300,000 Niara per year	32.4

Fan	nily Status	%
0	Never been married	71.2
0	Married / deFacto	27.7
0	Separated / Widowed	1.0

Par	ent of a Child	%
0	None	70.4
0	Under 3 years old	12.8
0	Between 3 and 11	11.9
0	Between 12 and 16	3.7
0	Over 16 years old	1.2









South Africa

N = 20,000 approx

	upto 24	25 to 34	35 to 44	45 to 54	55 over	Total
Males	10.9	16.0	9.0	4.9	3.7	44.5
Females	8.3	21.8	14.4	7.4	3.6	55.5
Total	19.3	37.7	23.4	12.3	7.3	100.0

Lives in		% of Total
0	Johannesburg	40.0
0	Cape Town	20.6
0	Durban	12.6
0	Port Elizabeth	5.8
0	East London	1.4
О	None of the above	19.7

Level of con	% of Total	
0	Basic High School or below	20.5
0	After High School, some training or Trade	45.2
0	Completed University to a Degree / Diploma	30.3
0	Post University, eg. Masters / Doctor	4.0

Currently E	mployed Full Time as	% of Total
0	Owner / Self Employed	24.5
О	Chief/Director/President level	1.4
О	Senior Manager	9.5
О	Middle Manager	12.8
О	Team Leader / Supervisor	11.9
О	Staff Member	37.6
0	Trainee	2.3

Tota	l Hous	sehold Income	% of Total
	0	Less than 60,000 Rand per year	18.0
	0	Between 60,000 and 120,000 Rand per year	27.6
	0	Between 120,000 and 180,000 Rand per year	21.3
	0	Over 180,000 Rand per year	33.1

Fan	nily Status	%
0	Never been married	39.3
0	Married / deFacto	50.9
0	Separated / Widowed	9.7

Par	ent of a Child	%
0	None	49.9
0	Under 3 years old	13.8
0	Between 3 and 11	22.5
0	Between 12 and 16	8.1
0	Over 16 years old	5.8





is BDM... 32.6





N = 8,000 approx

Last Updated - April 2025

United Arab Emirates

	upto 24	25 to 34	35 to 44	45 to 54	55 over	Total
Males	2.3	16.5	23.2	9.7	3.7	55.3
Females	1.9	14.2	20.1	6.5	1.9	44.7
Total	4.2	30.6	43.3	16.2	5.6	100.0

Lives in		% of Total
0	Abu Dhabi	25.1
0	Dubai	52.7
0	Sharjah	16.1
0	(other)	6.1

Level of co	% of Total	
О	Basic High School or below	2.9
О	After High School, some training or Trade	10.3
0	Completed University to a Degree / Diploma	68.6
0	Post University, eg. Masters / Doctor	18.1

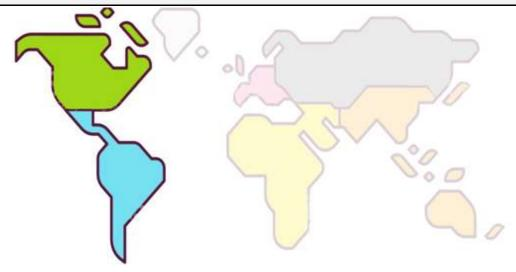
Currently E	Currently Employed Full Time as				
0	Owner / Self Employed	6.4			
0	Chief/Director/President level	1.9			
0	Senior Manager	7.1			
0	Middle Manager	17.3			
0	Team Leader / Supervisor	25.0			
0	Staff Member	38.5			
0	Trainee / Intern	3.8			

Total Hou	Total Household Income	
0	Below Average	9.9
0	Average	61.5
О	Above average	25.2
0	High Above Average	3.3

mily Status	%
Never been married	34.8
Married / deFacto	62.8
Separated / Widowed	2.3



AMERICAS



 Argentina
 6,000

 Brazil
 99,000

 Canada
 17,000

 Mexico
 25,000

 USA
 167,000









N = 6,000 approx

	upto 24	25 to 34	35 to 44	45 to 54	55 over	Total
Males	1.8	19.5	17.2	9.1	6.5	54.1
Females	1.5	12.0	17.2	9.1	6.0	45.9
Total	3.3	31.6	34.5	18.1	12.5	100.0

Lives in		% of Total
0	Buenos Aires	51.4
0	Cordoba	8.8
0	Rosario	11.1
0	(other)	28.7

Level of con	% of Total	
0	Basic High School or below	17.4
0	After High School, some training or Trade	41.2
0	Completed University to a Degree / Diploma	32.1
0	Post University, eg. Masters / Doctor	9.2

Currently Employed Full Time as				
0	Owner / Self Employed	24.6		
0	Chief/Director/President level	6.0		
0	Senior Manager	6.7		
0	Middle Manager	7.5		
0	Team Leader / Supervisor	13.5		
О	Staff Member	41.8		

Total Hous	% of Total	
О	Below Average	10.8
О	Average	54.3
О	Above average	26.1
0	High Above Average	8.7

54.3	is BDM
26.1	30.4
8.7	

Fan	Family Status %			
0	Never been married	41.2		
О	Married / deFacto	50.7		
0	Separated / Widowed	8.1		

Par	Parent of a Child %			
0	None	41.2		
0	Under 3 years old	14.7		
0	Between 3 and 11	26.0		
0	Between 12 and 16	8.3		
О	Over 16 years old	9.8		







N = 99,000 approx Last Updated - April 2025

	upto 24	25 to 34	35 to 44	45 to 54	55 over	Total
Males	14.7	21.9	13.0	5.3	3.5	58.4
Females	8.7	16.3	10.0	4.5	2.1	41.6
Total	23.4	38.2	23.0	9.7	5.6	100.0

Lives in		% of Total
0	São Paulo	31.7
0	Rio de Janeiro	16.5
0	Salvador	9.3
0	Brasília	4.7
0	Fortaleza	4.6
0	None of the above	33.2

Level of co	% of Total	
0	Basic High School or below	15.2
0	After High School, some training or Trade	42.6
0	Completed University to a Degree / Diploma	35.6
0	Post University, eg. Masters / Doctor	6.5

Currently E	% of Total	
0	Small business / Self Employed	19.4
0	Cxx Level / President	2.4
0	Director or above	7.4
0	Senior Manager	12.5
0	Middle Level Manager / Supervisor	15.8
О	Other Employee	42.6

Total Household Income Classification		% of Total
0	A1 / A2	28.0
0	B 1 / B 2	52.0
0	C1 / C2	20.0

Family Status		
0	Never been married	33.4
О	Married / deFacto	52.5
О	Separated / Widowed	14.1









Canada

N = 17,000 approx Last Updated - April 2025

	upto 24	25 to 34	35 to 44	45 to 54	55 over	Total
Males	10.9	18.0	8.8	5.6	4.4	47.7
Females	8.2	18.4	13.3	8.1	4.3	52.3
Total	19.2	36.3	22.1	13.7	8.7	100.0

Lives in		% of Total
0	Toronto	26.2
0	Montreal	7.5
0	Vancouver	10.5
0	Ottawa	2.3
0	Calgary	5.4
О	None of the above	48.0

Level of co	% of Total	
0	Basic High School or below	22.8
0	After High School, some training or Trade	39.1
0	Completed University to a Degree / Diploma	34.3
0	Post University, eg. Masters / Doctor	3.8

Currently E	Currently Employed Full Time as		
0	Owner / Self Employed	17.1	
0	Chief/Director/President level	1.7	
0	Senior Manager	2.3	
0	Middle Manager	6.9	
0	Team Leader / Supervisor	15.4	
0	Staff Member	53.7	
0	Trainee	2.9	

Total Household Income		% of Total
0	Less than C\$30,000 per year	34.4
0	Between C\$30,000 and C\$60,000 per year	34.7
0	Between C\$60,000 and C\$120,000 per year	25.9
0	Over C\$120,000 per year	5.0

Family Status		%
0	Never been married	38.2
0	Married / deFacto	52.6
0	Separated / Widowed	9.2

Parent of a Child		%
О	None	61.8
0	Under 3 years old	9.2
0	Between 3 and 11	15.2
0	Between 12 and 16	8.8
0	Over 16 years old	5.0









N = 25,000 approx

	upto 24	25 to 34	35 to 44	45 to 54	55 over	Total
Males	6.7	23.1	14.6	8.9	6.7	59.9
Females	3.4	14.2	12.4	7.0	3.2	40.1
Total	10.1	37.3	27.0	15.9	9.8	100.0

Lives in		% of Total
0	México	23.1
0	Distrito Federal	35.6
0	Veracruz	5.2
0	Jalisco	8.4
0	Puebla	3.3
О	Elsewhere	24.4

Level of cor	Level of completed Education	
0	Basic High School or below	17.1
0	After High School, some training or Trade	39.6
0	Completed University to a Degree / Diploma	34.6
0	Post University, eg. Masters / Doctor	8.7

Currently I	Employed Full Time as	% of Total
0	Owner / Self Employed	19.1
О	Chief/Director/President level	2.4
О	Senior Manager	10.1
0	Middle Manager	16.0
0	Team Leader / Supervisor	19.0
0	Staff Member	25.4
0	Trainee	8.1

Total House	hold Income	% of Total
О	AB	43.7
О	C+ / C / C-	48.1
0	D + /D	8.2

Family Status		%
О	Never been married	37.2
О	Married / deFacto	59.9
0	Separated / Widowed	3.1







N = 167,000 approx

	upto 24	25 to 34	35 to 44	45 to 54	55 over	Total
Males	10.6	14.1	10.6	7.4	4.7	47.5
Females	10.3	15.6	12.6	7.6	6.4	52.5
Total	21.0	29.7	23.2	15.0	11.2	100.0

Lives in		% of Total
0	New York	13.6
0	Los Angeles	9.6
0	Chicago	6.3
0	Houston	4.1
0	Phoenix	2.0
О	None of the above	64.5

Level of completed Education		% of Total
0	Basic High School or below	22.8
0	After High School, some training or Trade	34.0
0	Completed University to a Degree / Diploma	33.4
0	Post University, eg. Masters / Doctor	9.8

Currently E	mployed Full Time as	% of Total
0	Owner / Self Employed	18.7
0	Chief/Director/President level	3.3
0	Senior Manager	7.6
0	Middle Manager	9.4
0	Team Leader / Supervisor	15.7
0	Staff Member	41.9
0	Trainee	3.3

Total House	ehold Income	% of Total
0	Less than US\$30,000 per year	29.9
0	Between US\$30,000 and US\$60,000 per year	29.5
0	Between US\$60,000 and US\$120,000 per year	28.0
0	Over US\$120,000 per year	12.7

Fan	nily Status	%
0	Never been married	41.3
0	Married / deFacto	47.4
0	Separated / Widowed	11.3

Parent of a Child		%
0	None	54.0
0	Under 3 years old	11.9
0	Between 3 and 11	19.6
0	Between 12 and 16	9.9
0	Over 16 years old	4.6



Feasibility and Pricing Team



will provide feasibility for any target groups requested and will respond withing 6 hours, at the most, but usually much quicker

Project Management Team



Set up and launch projects in less than an hour and actively manage them to ensure optimum delivery cover 24/7